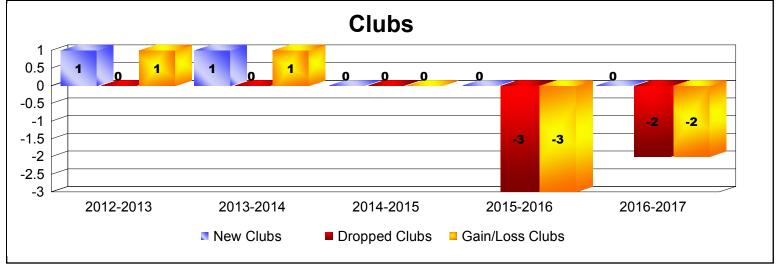
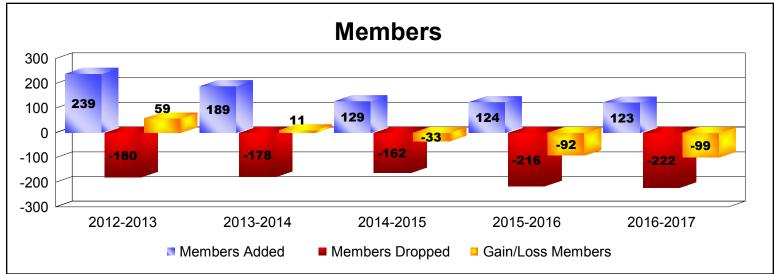
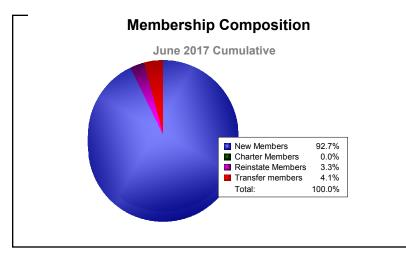
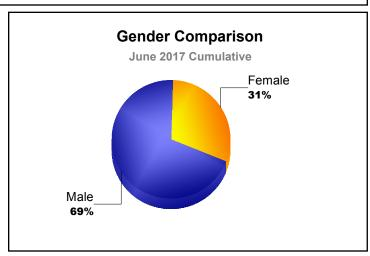
District 104B2 As of June 2017 Cumulative

Year	New Clubs	Dropped Clubs	Gain/ Loss Clubs	New Members	Charter Members	Reinstate Members	Transfer Members	Total Member Added	Total Members Dropped	Gain/ Loss Members
2012-2013	1	0	1	187	21	27	4	239	-180	59
2013-2014	1	0	1	143	36	1	9	189	-178	11
2014-2015	0	0	0	122	0	2	5	129	-162	-33
2015-2016	0	-3	-3	115	0	2	7	124	-216	-92
2016-2017	0	-2	-2	114	0	4	5	123	-222	-99
Average	0	-1	-1	136	11	7	6	161	-192	-31









MBR0065 Page 1 of 1 7/21/2017 12:51:44PM